

# KPMG Valuation Data Source

Relevant cost of capital parameters at a glance

A KPMG Deal Advisory Valuation product

# KPMG Valuation Data Source Relevant cost of capital parameters at a glance

The KPMG Valuation Data Source provides all important cost of capital parameters at the push of a button. In just a few steps, the exact cost of capital is derived on the basis of an individual peer group.

#### The features at a glance



Precise cost of capital (WACC or cost of equity) at the push of a button



Analytics of individual capital market parameters in 150 countries



Immediate access to industry betas for approx. 70 sectors



Access to a monthly updated database of >17,500 companies worldwide





Request a demo now!

- Reliable data from a single source
- **✓** Updated monthly
- ✓ Available at any time
- **✓** Unlimited number of queries
- **Export as MS Excel and as PDF**

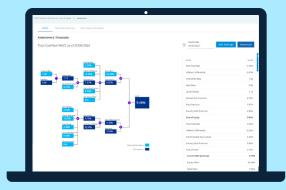


# The KPMG Valuation Data Source is a suite that combines 2 apps. These enable specific, time-saving analyses.

### **KPMG Valuation Data Source**

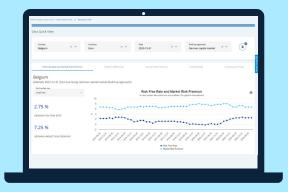
01

Cost of Capital (WACC) App The central app to derive **cost of capital** based on an **individual peer group** that enables deep analysis of the **WACC**, **CoE or CoD**.



02

Capital Market Data App The app for **country-specific capital market parameters** for advanced analysis.

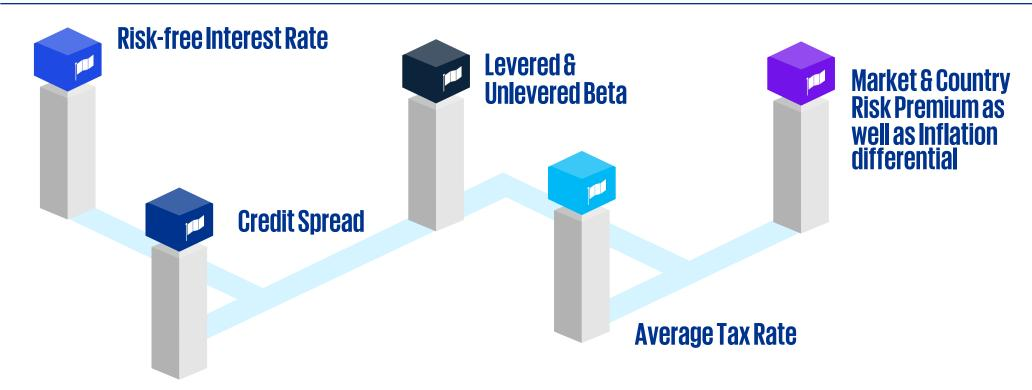


The Valuation Data Source is a suite of apps enabling both rapid and in-depth analyses. All data comes from a single source and KPMG experts ensure its reliability.



# I. Cost of Capital App (WACC)

Available cost of capital parameters in the Cost of Capital (WACC) App



With the help of the KPMG Cost of Capital App, companies can adapt all cost of capital parameters to their own situation in order to derive a precisely tailored cost of capital.

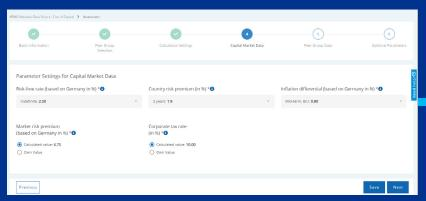


# Derive customized cost of capital in only 6 steps





# Sneak peek into the tool



## **Full flexibility**



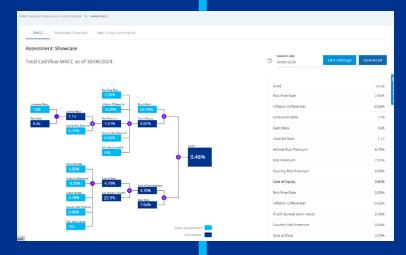
Customers can decide flexibly per parameter whether they want to use calculated data or incorporate their own values into the analysis.

### **Efficient Input**

The app guides users in a few steps to derive the exact cost of capital. In addition to the individual peer group, the calculation and parameters as well as their settings can be adapted to each and every situation.

### Transparent Result

The dashboard not only shows the final result but also all components of the WACC or cost of equity tree.

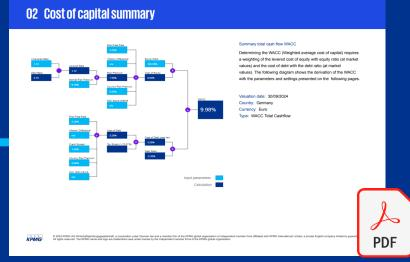


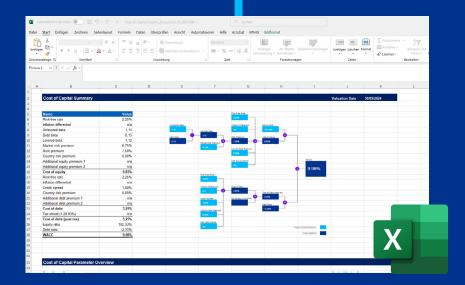


# **Download**

### **PDF-Export**

All data can be exported to a PDF report at the touch of a button and sent to the auditor together with the documentation.





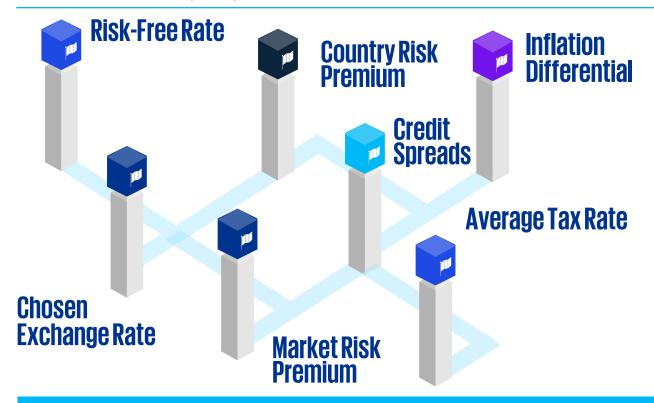
## MS Excel export for further processing

For additional independent analyses, it is also possible to download all data in MS Excel format.



# II. Capital Market Data App

#### **Available cost of capital parameters**



#### **Areas of application & possibilities**

- Deeper analysis of individual countries
- These options are available for credit spreads:
  - Selection of sector (Corporate vs. Financial Services)
  - Selection of ratings (AAA to CCC)
  - Selection of tenure (1 to 30 years)



The download function of the Capital Market Data App allows the download of all cost of capital parameters of all or selected countries. Query settings can be saved for maximum efficiency.



# Available product service plans

### **Self Service**

- Structured onboarding process with an expert
- Independent access to the tool
- Introduction to the content of the tool
- Independent input of data
- Independent analysis and creation of individual reports

### **Managed Service**

In addition to tool access:

- Expert support for setup (esp. selection of peer group companies)
- Personal presentation & discussion of the data at a desired point in time during the year
- Standardized summary of work results (Executive Summary)
- → Only for non-audit clients

### **Tailored Service**

In addition to Managed Service:

- Tailored parameter derivations or background research & special analyses (e.g. on beta factor changes, outliers or high-risk countries)
- Provision of additional data (e.g. daily liabilities, balance sheet ratios)
- · Appraisal of statistical data
- Individual documentation
- → Only for **non-audit clients**

<sup>\*</sup>The ideal display of the tool is via Edge or Chrome browser.



# **Security & Certifications**



#### **External certification**

SOC3 / SOC2 / ISO27001

certification External independent audit (BDO) Continuous internal reviews







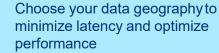




#### **Architecture**

Strong encryption Isolated environments

Auto-scaling infrastructure to ensure consistent performance even with erratic usage patterns





#### **Organization**

Ring-fenced ops organization

Documented procedures

**Background verification** 

Approvals enforced in workflow systems





#### **Controls**

Robust control framework in line with SOC2 and ISO27001 standards

Controls tested multiple times per year

Automated monitoring and logging



### **Microsoft Azure Data Centres**



## **Your contacts**



**Dr. Andreas Tschöpel** 

Partner, Deal Advisory

Valuation

KPMG AG, Berlin

+49 30 2068-1488

atschoepel@kpmg.com











kpmg.de/socialmedia



**Ken Arminger** 

Director, Deal Advisory

Digital Products & Services

KPMG AG, Hamburg

+49 40 32015-5898

karminger@kpmg.com

kpmg.de

The information contained herein is of a general nature and is not intended to address the circumstances of any particular individual or entity. Although we endeavor to provide accurate and timely information, there can be no guarantee that such information is accurate as of the date it is received or that it will continue to be accurate in the future. No one should act on such information without appropriate professional advice after a thorough examination of the particular situation.

**Document Classification: KPMG Public**